# WHEEL LOADER



#### **Specifications**

Operating weight 9,040 lbs (4,100 kg)

Engine power 49 HP (36.4 kW)

Bucket capacity 0.65-1.3 yd³ (0.5-1.0 m³)

Tipping load, straight 6,560 lbs (2,975 kg)

Tipping load, articulated 5,790 lbs (2,625 kg)

Operating load, articulated 2,895 lbs (1,313 kg)

#### **Features**

- ▶ Excellent all-round visibility
- Steel cab with perfectly designed operator's stand
- Easy service accessibility for minimized downtime
- ▶ Ergonomically designed controls for fatigue-free operation
- ▶ Self-locking differentials provide optimum traction
- Loader frame with proven parallel kinematics
- ▶ Fuel-efficient Deutz diesel engine
- ▶ Hydrostatic drive, independent from loader hydraulics.

**WORKS FOR YOU.** 

## **SPECIFICATIONS**

## OPERATING DATA, STANDARD EQUIPMENT

	<i>y</i> -	
Operating weight (SAE J 1197)		9,040 lbs (4,100 kg)
Tipping load, straight at full reach		6,560 lbs (2,975 kg).
Tipping load, articulated at full reach		5,788 lbs (2,625 kg).
Operating load, fully articulated		2,984 lbs (1,313 kg)
Total length, bucket on ground		15' 8" (4,780 mm)
Total width		5' 7" (1,700 mm)
Turning radius at outside bucket edge		12' 8" (3,870 mm)
Wheelbase		6' 5" (1,950 mm)
Total height (top of cab)		8' 7" (2,610 mm)

#### ENGINE

Manufacturer, model	Deutz, D 2011 L04
Туре	4-cylinder diesel engine, EC phase III A, EPA Interim Tier 4
Combustion	4-stroke cycle, direct fuel injection
Displacement	189 in <sup>3</sup> (3,100 cm <sup>3)</sup>
Net power rating at 2300 rpm (SAE J1349)	49 hp (36.4 kW)
Cooling system	External oil cooling

## **ELECTRICAL SYSTEM**

Nominal voltage	12 V	
Battery	12 V / 74 Ah / 400 A	

## POWER TRANSMISSION

Hydrostatic drive, closed circuit, independent from loader hydraulics. Perfected driving automatics, automatic adjustment of drawbar pull and speed. Hydraulic motor power shift providing two speed ranges. Infinitely variable speed control forward and reverse. 4-wheel drive from reduction gear on rear axle via cardan shaft to front axle. Brake inching pedal.

2 speed	range
---------	-------

"Low"	0-4 mph (0-7 kph)
"High"	0-13 mph (0-20 kph)
4 speed ranges (high-speed version optional):	
"Low"	0-4 / 0-11 mph (0-6.5 / 0-18 kph)
"High"	0-9 / 0-22 mph (0-14 / 0-36 kph)
Drawbar pull	6,800 lbs (3,002 daN)

#### **AXLES**

Front: Planetary drive axle, rigidly mounted. Limited slip-type differential 45%.

Rear: Oscillating (with cushioning) planetary final drive axle, with integrated reduction gear. Limited slip-type differential 45%. Axle weights, 441 lbs (200 kg), standard.

Angle of oscillation ±12°

#### TIRES

Standard 365/70 R 18 SPT 9 Dunlop

Optional tires available, see options section

#### BRAKES

Service brake:	Hydraulically actuated center-mounted drum brake, acting on all 4
	wheels via 4-wheel drive.
Auxiliary brake:	Hydrostatic drive provides dynamic braking.
Parking brake:	Mechanically actuated center-mounted drum brake on front axle.

#### **STEERING**

Articulated, 1 steering cylinders with final positioning damping on both sides, fully hydraulic through Load-Sensing priority valve, quick and easy steering even at engine idle-running speed.

Total steering angle 80°

## FLUID CAPACITIES

Fuel tank	20 gal (75 l)
Hydraulic system (incl. tank)	15 gal (55 l)



Pump capacity max.11 gpm (41 l/min)
Working pressure 3,625 psi (250 bar)

Control unit: Proportional hydraulic valve with 3 control circuits and high-speed control for tilting. Simultaneous, independent control of all movements. Single, four-way control lever (multi-function lever) for tilt and lift cylinder with integrated travel direction selector switch and switch for additional control circuit. Float position in control circuit "Lowering", electro-hydraulically operated. Additional control circuit including quick couplers and continuous operation function provided as standard.

## **LOADER FRAME**

Loader installation featuring true parallel linkage and integrated mechanical (optionnally hydraulic) quick-attach system.

General-purpose bucket (SAE J 742)	0.85 yd³ (0.65 m³)
Lift capacity at ground level (SAE J 732)	7,420 lbf (33,000 N)
Breakout force at bucket edge (SAE J 732)	8.320 lbf (37.000 N)

## FORK LIFT ATTACHMENT

Operating load (SAE J 1197) over the total lift and steering range	2,350 lbs (1,066* kg)
Operating load in transport position, above ground level, total steering range	4,190 lbs(1,900* kg)
Width of fork carrier	4' 1" (1,240 mm)
Length fork tines 4" x 1.6" (100 mm x 40 mm)	35" (900 mm)
Stability factor	2
Load center from fork attachment point	22" (560 mm)

## CAB

Rubber-mounted full-vision steel cab, ROPS (SAE J 1040) and FOPS\*\* (SAE J 231) certified.

Cab featuring two doors, electric windshield intermittent wipers and washer (front and rear), tinted panoramic safety glass, sliding window on left-hand side.

Operator's seat is weight adjustable and includes hydraulic cushioning and lap belt.

Cab heating with 3-speed heater fan (choice fresh air/recirculating air) and windshield defroster, front and rear.

Air conditioning and radio pre-installation.

Tilt adjustable steering wheel.

2 working floodlights, front.

Sound level values in compliance with EC-directives.

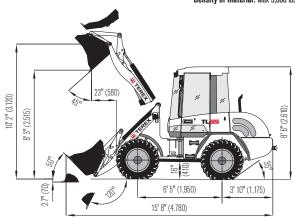
\*With rear axle weights

<sup>\*\*</sup>FOPS-approved only with skylight guard (optional)

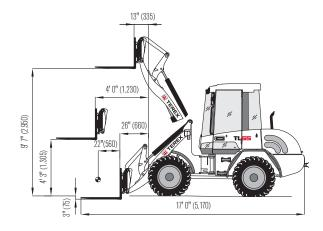
## **DIMENSIONS GENERAL-PURPOSE BUCKET**

**TL65** 

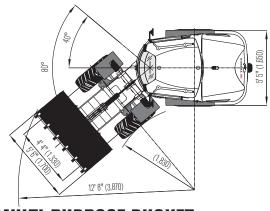
 $\label{eq:Capacity (SAE J 742): .85 yd} \ (0.65 \ m^3)$   $\label{eq:Capacity of material: Max 3,000 lbs/yd^3 (1.8 t/m^3)}$ 



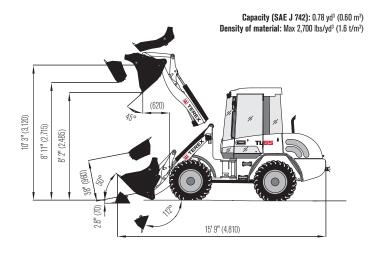
## **FORK LIFT ATTACHMENT**



Operating load over total lift range: 2,355 lbs (1,066 kg)\*
Operating load in transport position: 4,190 lbs (1,900 kg)\*
"With rear ade weights



## **MULTI-PURPOSE BUCKET**



## **BUCKET TYPE**

	Capacity	Density	Width	Dump height
General-purpose bucket, quick-attach system (QAS), teeth	.85 yd³ (0.65 m³)	3,000 lbs/yd³ (1.8 t/m³)	5' 7" (1,700 mm)	8' 3" (2,515 mm)
General-purpose bucket, QAS, bolt-on cutting edge	.85 yd³ (0.65 m³)	3,000 lbs/yd³ (1.8 t/m³)	5' 7" (1,700 mm)	8' 2" (2,480 mm)
Earth bucket, QAS, teeth	.94 yd³ (0.72 m³)	2,700 lbs/yd3 (1.6 t/m3)	5' 7" (1,700 mm)	8' 1" (2,455 mm)
Earth bucket, QAS, bolt-on cutting edge	.94 yd³ (0.72 m³)	2,700 lbs/yd³ (1.6 t/m³)	5' 7" (1,700 mm)	7' 11" (2,420 mm)
Light-material bucket, QAS, bolt-on cutting edge	1.05 yd3 (0.80 m3)	2,000 lbs/yd3 (1.2 t/m3)	5' 7" (1,700 mm)	7' 11" (2,420mm)
Light-material bucket, QAS, bolt-on cutting edge	1.31 yd³ (1.00 m³)	1,333 lbs/yd³ (0.8 t/m³)	6' 1" (1,850 mm)	7' 10" (2,380 mm)
Multi-purpose bucket, QAS	.79 yd³ (0.60 m³)	2,700 lbs/yd3 (1.6 t/m3)	5' 7" (1,700 mm)	8' 2" (2,485 mm)
Side-dump bucket, QAS, without teeth	.65 yd³ (0.50 m³)	3,000 lbs/yd3 (1.8 t/m3)	6' 9" (1,750 mm)	8' 2" (2,480 mm)
High-tip bucket, QAS, without teeth	.85 yd³ (0.65 m³)	2,000 lbs/yd3 (1.2 t/m3)	6' 1" (1,850 mm)	11' 1" (3,390 mm)
Quarry bucket, QAS	.72 yd³ (0.55 m³)	3,000 lbs/yd³ (1.8 t/m³)	6' 1" (1,850 mm)	8' 2" (2,500 mm)

## **EXAMPLES OF MATERIAL DENSITIES**

Earth (top soil):	2,550 lbs/yd³ (1,512 kg/m³)	Clay (dry), clay & gravel (wet), earth with sand & gravel:	3,100 lbs/yd3 (1,839 kg/m3)
Earth (dry):	2,650 lbs/yd³ (1,572 kg/m³)	Gravel (sandy), gravel (wet):	3,700 lbs/yd³ (2,195 kg/m³)
Earth (moist), clay with gravel (dry):	3,000 lbs/yd³ (1,780 kg/m³)	Clay (natural bed), clay (wet)	3,500 lbs/yd³ (2,077 kg/m³)
Earth (compacted), gravel (dry):	3,000 lbs/yd3 (1,780 kg/m3)		

## **OPTIONAL EQUIPMENT**

## **TIRES**

340/80 R 18 XCML Michelin
365/70 R 18 MPT 70 E Conti
365/70 R 18 EM 01 Mitas
Non-standard tires available on request

#### FRONT ATTACHMENTS

I HOMI AI IAUHMENIO	
General-purpose bucket*	.85 yd³ (0.65 m³)
Earth bucket*	.94 yd³ (0.72 m³)
Light-material bucket*	1.05 yd³ (0.80 m³)
Light-material bucket*	1.31 yd³ (1.00 m³)
High-tip bucket*	.85 yd³ (0.65 m³)
Side-dump bucket	.65 yd³ (0.50 m³
Multi-purpose bucket*	.79 yd³ (0.60 m³)
Quarry bucket	.72 yd³ (0.55 m³)
Front ripper with 3 prongs	
Fork lift attachment with forks: Carrier: 49" (1,240 mm) wide	
Fork tines: 35" (900 mm) long, 4" (100 mm) wide, 1.6" (40 mm) tall	
Fork tines: 44" (1,120 mm) long, 4" (100 mm) wide, 1.8" (45 mm) tall	
Load hook, attachable on fork arms	
Load hook integrated in quick-attach system	
Crane jib with rigid arm	
Crane jib, telescopic (mechanical)	
Sweeper, snow blade	
Bale spear 2,000 lbs (907 kg) capacity	
Bucket teeth	
Cutting edges for buckets	
*optionally with bolt-on cutting edge	

## DRIVER'S STAND

Air-cushioned driver's comfort seat with orthopedic lumbar support and adjustable armrests and headrest

## **ENGINE**

Diesel exhaust cleaner Catalyst
Alternative fuels available on request.

## **HYDRAULIC SYSTEM**

Pressureless open return line 4th control circuit, proportional
Hydraulic outlet for front hand-held hammer 4th control circuit, electrical

#### CAB

FOPS-skylight guard	Pressurized cab
Sliding window, right side door	Independent diesel heating with timer
Working floodlight, rear	Air conditioning
Rotating beacon, yellow	Height- and tilt-adjustable steering wheel
Open ROPS/FOPS canopy, less cab	

## OTHER OPTIONAL EQUIPMENT

	·
High-speed travel option 22.4 mph (36 kph)	Immobilizer (anti-theft device)
Filling with biodegradable hydraulic oil, ester-based, BIO-E-HYD-HEES	Creeper drive
Electrical tank refilling pump	Spare wheel with tire
Pilot-controlled hose-rupture protection valves for lift and tilt cylinders	Quick couplers (flat face) for 3 <sup>rd</sup> control circuit on lift frame
Back-up alarm for reverse travel	Ride control system
Central lubrication system	Battery disconnector
Manual throttle with transmission deactivated	Special paint color
Belly guard, heavy duty	SSL quick attach system, manual (less hydraulic QMH system)
Loader lock-out bar	Terex Track (gps locator)

Further optional equipment available on request

## www.terex.com

Effective Date: February 2011. Product specifications and prices are subject to change without notice or obligation. The photographs and/or drawings in this document are for illustrative purposes only. Refer to the appropriate Operator's Manual for instructions on the proper use of this equipment. Failure to follow the appropriate Operator's Manual when using our equipment or to otherwise act irresponsibly may result in serious injury or death. The only warranty applicable to our equipment is the standard written warranty applicable to the particular product and sale and Terex makes no other warranty, express or implied. Products and services listed may be trademarks, service marks, or trade names of Terex Corporation and/or its subsidiaries in the USA and other countries. All rights are reserved. Terex is a registered trademark of Terex Corporation in the USA and many other countries. © 2011 Terex Corporation.

TL65 2.5K 0211C Part No. 109276

Terex Construction 8800 Rostin Road, Southaven, MS 38671 USA Tel +1 (888) 90-TEREX www.terex.com

